25º Campeonato Nacional Kart


Grupo B

2ª Corrida

Race started at 12:34:58

Euroindy 0,800 km

06/11/2022 12:34



| Lap | Lap Tm | Diff | Γime of Day | Lap | Lap Tm | Diff | Time of Day | 1 | Lap | Lap Tm | Diff | Time of Day |
|------------|--------------------------|-------------------|------------------------|----------|------------------|------------------|------------------------|-----|-----------|-------------------------|------------------|------------------------|
| (5) | | | | 5 6 | 51.444 51.086 | +0.556 +0.198 | 39:17.672 40:08.758 | | 11 12 | 51.430 50.977 | +0.453 | 44:30.691 45:21.668 |
| (5) Joyn I | Racing Team MC 55.195 | +5.047 | 35:54.096 | 7 | 51.192 | +0.304 | 40:59.950 | | 13 | 51.705 | +0.728 | 46:13.373 |
| 2 | 50.832 | +0.684 | 36:44.928 | 8 | 50.888 | | 41:50.838 | | 14 | 51.825 | +0.848 | 47:05.198 |
| 3 | 51.644 | +1.496 | 37:36.572 | 9 | 51.137 | +0.249 | 42:41.975 | | 15 | 59.856 | +8.879 | 48:05.054 |
| 4 | 51.251 | +1.103 | 38:27.823 | 10 | 51.137 | +0.249 | 43:33.112 | | 16 | 2:40.585 | :49.608 | 50:45.639 |
| 5 | 52.482 | +2.334 | 39:20.305 | 11 | 51.324 | +0.436 | 44:24.436 | | 17 | 51.414 | +0.437 | 51:37.053 |
| 6 | 51.269 | +1.121 | 40:11.574 | 12 | 52.568 | +1.680 | 45:17.004 | | 18 | 51.345 | +0.368 | 52:28.398 |
| 7 | 50.651 | +0.503 | 41:02.225 | 13 | 51.249 | +0.361 | 46:08.253 | | 19 | 51.243 | +0.266 | 53:19.641 |
| 8 | 50.751 | +0.603 | 41:52.976 | 14 | 58.512 | +7.624 | 47:06.765 | | 20 | 51.659 | +0.682 | 54:11.300 |
| 9 | 50.239 | +0.091 | 42:43.215 | 15 | 2:41.218 | :50.330 | 49:47.983 | | 21 | 50.982 | +0.005 | 55:02.282 |
| 10 | 50.347 | +0.199 | 43:33.562 | 16 | 51.354 | +0.466 | 50:39.337 | | 22 | 51.613 | +0.636 | 55:53.895 |
| 11 | 51.054 | +0.906 | 44:24.616 | 17 18 | 51.324 51.710 | +0.436 +0.822 | 51:30.661 52:22.371 | | 23 | 51.248 | +0.271 | 56:45.143 |
| 12 | 52.042 | +1.894 | 45:16.658 | 19 | 51.710 | +0.822 | 53:14.076 | | 24 25 | 51.060 51.192 | +0.083 +0.215 | 57:36.203 58:27.395 |
| 13 | 51.063 | +0.915 | 46:07.721 | 20 | 51.705 | +0.424 | 54:05.388 | | 26 | 51.192 | +0.213 | 59:18.658 |
| 14 15 | 57.348 2:42.185 | +7.200 :52.037 | 47:05.069 49:47.254 | 21 | 51.971 | +1.083 | 54:57.359 | | 27 | 51.230 | +0.253 | 00:09.888 |
| 16 | 50.909 | +0.761 | 50:38.163 | 22 | 51.085 | +0.197 | 55:48.444 | | 28 | 51.431 | +0.454 | 01:01.319 |
| 17 | 50.629 | +0.481 | 51:28.792 | 23 | 51.593 | +0.705 | 56:40.037 | | | | | |
| 18 | 50.598 | +0.450 | 52:19.390 | 24 | 51.368 | +0.480 | 57:31.405 | | (20) Tear | n Out of The Blu | ie | |
| 19 | 50.603 | +0.455 | 53:09.993 | 25 | 51.493 | +0.605 | 58:22.898 | | 1 | 52.905 | +2.250 | 35:50.946 |
| 20 | 50.630 | +0.482 | 54:00.623 | 26 | 51.327 | +0.439 | 59:14.225 | | 2 | 51.765 | +1.110 | 36:42.711 |
| 21 | 50.741 | +0.593 | 54:51.364 | 27 | 51.180 | +0.292 | 00:05.405 | | 3 | 51.111 | +0.456 | 37:33.822 |
| 22 | 50.564 | +0.416 | 55:41.928 | 28 | 51.007 | +0.119 | 00:56.412 | | 4 | 51.530 | +0.875 | 38:25.352 |
| 23 | 50.684 | +0.536 | 56:32.612 | | | | | | 5 | 51.278 | +0.623 | 39:16.630 |
| 24 | 50.333 | +0.185 | 57:22.945 | (17) NN | - | | | | 6 | 51.300 | +0.645 | 40:07.930 |
| 25 | 50.148 | | 58:13.093 | 1 | 56.184 | +5.792 | 35:56.354 | | 7 | 51.258 | +0.603 | 40:59.188 |
| 26 | 50.871 | +0.723 | 59:03.964 | 2 | 53.806 | +3.414 | 36:50.160 | | 8 | 51.091 | +0.436 | 41:50.279 |
| 27 | 51.317 | +1.169 | 59:55.281 | 3 | 52.643 | +2.251 | 37:42.803 | | 9 | 51.342 | +0.687 | 42:41.621 |
| 28 | 50.859 | +0.711 | 00:46.140 | 4 | 51.304 | +0.912 | 38:34.107 | | 10 | 51.231 | +0.576 | 43:32.852 |
| | | | | 5 | 51.025 | +0.633 | 39:25.132 | | 11 | 51.627 | +0.972 | 44:24.479 |
| (8) J. Hun | | | | 6 7 | 51.293 51.148 | +0.901 +0.756 | 40:16.425 | | 12 | 52.474 | +1.819 | 45:16.953 |
| 1 | 53.535 | +2.995 | 35:52.662 | 8 | 50.978 | +0.586 | 41:07.573 41:58.551 | | 13 | 51.907 | +1.252 | 46:08.860 |
| 2 | 51.786 | +1.246 | 36:44.448 | 9 | 50.392 | +0.500 | 42:48.943 | | 14 15 | 50.957 58.215 | +0.302 +7.560 | 46:59.817 47:58.032 |
| 3 4 | 51.455 | +0.915 | 37:35.903 | 10 | 51.387 | +0.995 | 43:40.330 | | 16 | 2:45.973 | :55.318 | 50:44.005 |
| 5 | 51.893 51.752 | +1.353 +1.212 | 38:27.796 39:19.548 | 11 | 51.512 | +1.120 | 44:31.842 | | 17 | 51.670 | +1.015 | 51:35.675 |
| 6 | 51.732 | +0.847 | 40:10.935 | 12 | 51.372 | +0.980 | 45:23.214 | | 18 | 54.267 | +3.612 | 52:29.942 |
| 7 | 51.131 | +0.591 | 41:02.066 | 13 | 50.565 | +0.173 | 46:13.779 | | 19 | 50.655 | 15.512 | 53:20.597 |
| 8 | 50.853 | +0.313 | 41:52.919 | 14 | 50.956 | +0.564 | 47:04.735 | | 20 | 51.308 | +0.653 | 54:11.905 |
| 9 | 51.087 | +0.547 | 42:44.006 | 15 | 58.261 | +7.869 | 48:02.996 | | 21 | 51.015 | +0.360 | 55:02.920 |
| 10 | 51.400 | +0.860 | 43:35.406 | 16 | 2:41.273 | :50.881 | 50:44.269 | | 22 | 51.578 | +0.923 | 55:54.498 |
| 11 | 51.318 | +0.778 | 44:26.724 | 17 | 51.587 | +1.195 | 51:35.856 | | 23 | 51.314 | +0.659 | 56:45.812 |
| 12 | 51.805 | +1.265 | 45:18.529 | 18 | 53.457 | +3.065 | 52:29.313 | | 24 | 50.933 | +0.278 | 57:36.745 |
| 13 | 51.177 | +0.637 | 46:09.706 | 19 | 50.779 | +0.387 | 53:20.092 | | 25 | 50.829 | +0.174 | 58:27.574 |
| 14 | 57.949 | +7.409 | 47:07.655 | 20 | 51.474 | +1.082 | 54:11.566 | | 26 | 51.482 | +0.827 | 59:19.056 |
| 15 | 2:41.367 | :50.827 | 49:49.022 | 21 | 51.097 | +0.705 | 55:02.663 | | 27 | 51.271 | +0.616 | 00:10.327 |
| 16 | 51.129 | +0.589 | 50:40.151 | 22 | 51.311 | +0.919 | 55:53.974 | | 28 | 51.417 | +0.762 | 01:01.744 |
| 17 | 51.121 | +0.581 | 51:31.272 | 23 | 50.816 | +0.424 | 56:44.790 | | (4) 5 | | | |
| 18 | 50.719 | +0.179 | 52:21.991 | 24 25 | 50.812 50.647 | +0.420 +0.255 | 57:35.602 58:26.249 | | | Rabitts RF | | 25.52.04.0 |
| 19 | 51.741 | +1.201 | 53:13.732 | 26 | 50.570 | +0.233 | 59:16.819 | | 1 2 | 53.044 | +2.377 | 35:52.019 |
| 20 | 50.940 | +0.400 | 54:04.672 | 27 | 50.862 | +0.170 | 00:07.681 | | 3 | 52.663 51.987 | +1.996 +1.320 | 36:44.682 37:36.669 |
| 21 22 | 51.049 51.062 | +0.509 +0.522 | 54:55.721 | 28 | 50.696 | +0.304 | 00:58.377 | | 4 | 51.361 | +0.694 | 38:28.030 |
| 23 | 51.062 | +0.800 | 55:46.783 56:38.123 | 20 | 30.030 | . 0.50 | 001301377 | | 5 | 52.215 | +1.548 | 39:20.245 |
| 24 | 50.592 | +0.052 | 57:28.715 | (10) Red | Bullet Racing Te | am | | | 6 | 51.744 | +1.077 | 40:11.989 |
| 24 25 | 50.592 50.540 | +0.032 | 58:19.255 | 1 | 54.425 | +3.448 | 35:52.959 | ·] | 7 | 51.550 | +0.883 | 41:03.539 |
| 26 | 51.090 | +0.550 | 59:10.345 | 2 | 51.879 | +0.902 | 36:44.838 | | 8 | 50.667 | . 2.000 | 41:54.206 |
| 27 | 50.814 | +0.274 | 00:01.159 | 3 | 52.164 | +1.187 | 37:37.002 | | 9 | 51.070 | +0.403 | 42:45.276 |
| 28 | 50.708 | +0.168 | 00:51.867 | 4 | 51.320 | +0.343 | 38:28.322 | | 10 | 51.249 | +0.582 | 43:36.525 |
| | | | | 5 | 52.828 | +1.851 | 39:21.150 | | 11 | 51.151 | +0.484 | 44:27.676 |
| (9) Damn | Rabits | | | 6 | 51.072 | +0.095 | 40:12.222 | | 12 | 51.123 | +0.456 | 45:18.799 |
| 1 | 53.027 | +2.139 | 35:51.739 | 7 | 51.585 | +0.608 | 41:03.807 | | 13 | 51.196 | +0.529 | 46:09.995 |
| 2 | 51.894 | +1.006 | 36:43.633 | 8 | 52.332 | +1.355 | 41:56.139 | | 14 | 51.431 | +0.764 | 47:01.426 |
| 3 | 51.339 | +0.451 | 37:34.972 | 9 | 51.143 | +0.166 | 42:47.282 | | 15 | 50.996 | +0.329 | 47:52.422 |
| 4 | 51.256 | +0.368 | 38:26.228 | 10 | 51.979 | +1.002 | 43:39.261 | | 16 | 51.593 | +0.926 | 48:44.015 |
| | | | | • | | | | | | | | |

Chief of Timing & Scoring

Race Director

www.mylaps.com

Licensed to: EUROINDY - BATALHA

Orbits

25º Campeonato Nacional Kart


Grupo B

2ª Corrida

Race started at 12:34:58

Euroindy 0,800 km

06/11/2022 12:34



| rtacc | Started at | . 12.5 1.50 | | | | | | | | | | |
|-----------|----------------------------|------------------|------------------------|-----------|-------------------------|-------------------|------------------------|---|-----------|-----------------------|------------------|------------------------|
| Lap | Lap Tm | Diff | Time of Day | Lap | Lap Tm | Diff | Γime of Day | ı | Lap | Lap Tm | Diff | Γime of Day |
| 17 | 1:01.921 | +11.254 | 49:45.936 | 23 | 51.268 | +0.273 | 56:51.658 | | | | | |
| 18 | 2:46.601 | :55.934 | 52:32.537 | 24 | 52.532 | +1.537 | 57:44.190 | | (13) João | o Canteiro | | |
| 19 | 51.660 | +0.993 | 53:24.197 | 25 | 51.784 | +0.789 | 58:35.974 | | 1 | 55.772 | +4.166 | 35:55.998 |
| 20 | 51.847 | +1.180 | 54:16.044 | 26 | 51.479 | +0.484 | 59:27.453 | | 2 | 53.445 | +1.839 | 36:49.443 |
| 21 | 51.246 | +0.579 | 55:07.290 | 27 | 51.613 | +0.618 | 00:19.066 | | 3 | 53.118 | +1.512 | 37:42.561 |
| 22 | 51.663 | +0.996 | 55:58.953 | 28 | 51.371 | +0.376 | 01:10.437 | | 4 | 52.514 | +0.908 | 38:35.075 |
| 23 | 51.025 | +0.358 | 56:49.978 | (46) | | | | | 5 | 52.752 | +1.146 | 39:27.827 |
| 24 | 52.837 | +2.170 | 57:42.815 | (16) Lizt | | | 25.54.025 | _ | 6 | 52.103 | +0.497 | 40:19.930 |
| 25 | 51.041 | +0.374 | 58:33.856 | 1 | 55.361 | +4.248 | 35:54.835 | | 7 | 52.153 | +0.547 | 41:12.083 |
| 26 | 51.210 | +0.543 | 59:25.066 | 2 | 51.513 51.113 | +0.400 | 36:46.348 37:37.461 | | 8 | 52.031 | +0.425 | 42:04.114 |
| 27 | 51.897 | +1.230 | 00:16.963 | 4 | 51.832 | +0.719 | 38:29.293 | | 9 | 52.448 | +0.842 | 42:56.562 |
| 28 | 51.570 | +0.903 | 01:08.533 | 5 | 52.382 | +1.269 | 39:21.675 | | 10 11 | 51.981 52.034 | +0.375 +0.428 | 43:48.543 44:40.577 |
| (14) Lyn | v Kart Basing To | am | | 6 | 51.188 | +0.075 | 40:12.863 | | 12 | 51.950 | +0.428 | 45:32.527 |
| (14) Lyll | x Kart Racing Te 52.866 | +1.770 | 35:51.529 | 7 | 51.272 | +0.159 | 41:04.135 | | 13 | 59.340 | +7.734 | 46:31.867 |
| 2 | 51.832 | +0.736 | 36:43.361 | 8 | 52.564 | +1.451 | 41:56.699 | | 14 | 2:43.872 | :52.266 | 49:15.739 |
| 3 | 51.129 | +0.033 | 37:34.490 | 9 | 51.236 | +0.123 | 42:47.935 | | 15 | 51.954 | +0.348 | 50:07.693 |
| 4 | 51.463 | +0.367 | 38:25.953 | 10 | 51.743 | +0.630 | 43:39.678 | | 16 | 52.098 | +0.492 | 50:59.791 |
| 5 | 51.584 | +0.488 | 39:17.537 | 11 | 52.177 | +1.064 | 44:31.855 | | 17 | 51.953 | +0.347 | 51:51.744 |
| 6 | 51.629 | +0.533 | 40:09.166 | 12 | 51.260 | +0.147 | 45:23.115 | | 18 | 51.765 | +0.159 | 52:43.509 |
| 7 | 51.516 | +0.420 | 41:00.682 | 13 | 51.392 | +0.279 | 46:14.507 | | 19 | 51.735 | +0.129 | 53:35.244 |
| 8 | 51.369 | +0.273 | 41:52.051 | 14 | 51.231 | +0.118 | 47:05.738 | | 20 | 51.781 | +0.175 | 54:27.025 |
| 9 | 51.096 | | 42:43.147 | 15 | 51.240 | +0.127 | 47:56.978 | | 21 | 51.833 | +0.227 | 55:18.858 |
| 10 | 52.153 | +1.057 | 43:35.300 | 16 | 51.251 | +0.138 | 48:48.229 | | 22 | 52.257 | +0.651 | 56:11.115 |
| 11 | 51.324 | +0.228 | 44:26.624 | 17 | 1:35.158 | +44.045 | 50:23.387 | | 23 | 52.132 | +0.526 | 57:03.247 |
| 12 | 51.798 | +0.702 | 45:18.422 | 18 | 2:08.162 | :17.049 | 52:31.549 | | 24 | 51.835 | +0.229 | 57:55.082 |
| 13 | 51.108 | +0.012 | 46:09.530 | 19 | 52.537 | +1.424 | 53:24.086 | | 25 | 52.214 | +0.608 | 58:47.296 |
| 14 | 51.124 | +0.028 | 47:00.654 | 20 | 52.772 | +1.659 | 54:16.858 | | 26 | 51.606 | | 59:38.902 |
| 15 | 51.445 | +0.349 | 47:52.099 | 21 | 52.717 | +1.604 | 55:09.575 | | 27 | 51.653 | +0.047 | 00:30.555 |
| 16 | 1:00.402 | +9.306 | 48:52.501 | 22 | 52.415 52.991 | +1.302 | 56:01.990 56:54.981 | | 28 | 52.058 | +0.452 | 01:22.613 |
| 17 | 2:50.689 | :59.593 | 51:43.190 | 23 24 | 52.268 | +1.878 +1.155 | 57:47.249 | | (11) Al | -1d- Dt | | |
| 18 | 51.553 | +0.457 | 52:34.743 | 25 | 52.276 | +1.163 | 58:39.525 | | (11) Alm | eida Racing 56.924 | ı E 271 | 35:56.781 |
| 19 | 51.254 | +0.158 | 53:25.997 | 26 | 52.066 | +0.953 | 59:31.591 | | 2 | 53.706 | +5.371 +2.153 | 36:50.487 |
| 20 | 51.241 51.275 | +0.145 +0.179 | 54:17.238 55:08.513 | 27 | 51.999 | +0.886 | 00:23.590 | | 3 | 53.426 | +1.873 | 37:43.913 |
| 21 22 | 51.769 | +0.179 | 56:00.282 | 28 | 52.421 | +1.308 | 01:16.011 | | 4 | 53.375 | +1.822 | 38:37.288 |
| 23 | 51.808 | +0.712 | 56:52.090 | | | | | | 5 | 52.122 | +0.569 | 39:29.410 |
| 24 | 52.046 | +0.712 | 57:44.136 | (18) DR | M Racing | | | | 6 | 51.918 | +0.365 | 40:21.328 |
| 25 | 51.518 | +0.422 | 58:35.654 | 1 | 56.007 | +4.876 | 35:55.983 | _ | 7 | 52.494 | +0.941 | 41:13.822 |
| 26 | 51.475 | +0.379 | 59:27.129 | 2 | 54.003 | +2.872 | 36:49.986 | | 8 | 52.109 | +0.556 | 42:05.931 |
| 27 | 51.811 | +0.715 | 00:18.940 | 3 | 52.774 | +1.643 | 37:42.760 | | 9 | 51.553 | | 42:57.484 |
| 28 | 51.341 | +0.245 | 01:10.281 | 4 | 52.013 | +0.882 | 38:34.773 | | 10 | 52.132 | +0.579 | 43:49.616 |
| | | | | 5 | 52.589 | +1.458 | 39:27.362 | | 11 | 51.726 | +0.173 | 44:41.342 |
| (4) Tean | n GC | | | 6 | 51.941 | +0.810 | 40:19.303 | | 12 | 51.950 | +0.397 | 45:33.292 |
| 1 | 53.159 | +2.164 | 35:51.291 | 7 | 51.964 | +0.833 | 41:11.267 | | 13 | 51.874 | +0.321 | 46:25.166 |
| 2 | 52.660 | +1.665 | 36:43.951 | 8 | 52.722 | +1.591 | 42:03.989 | | 14 | 57.947 | +6.394 | 47:23.113 |
| 3 | 51.839 | +0.844 | 37:35.790 | 9 | 52.943 | +1.812 | 42:56.932 | | 15 | 3:00.978 | :09.425 | 50:24.091 |
| 4 | 51.863 | +0.868 | 38:27.653 | 10 | 52.461 | +1.330 | 43:49.393 | | 16 | 52.775 | +1.222 | 51:16.866 |
| 5 | 52.320 | +1.325 | 39:19.973 | 11 | 51.339 | +0.208 | 44:40.732 | | 17 | 52.066 | +0.513 | 52:08.932 |
| 6 | 51.542 | +0.547 | 40:11.515 | 12 13 | 52.217 57.160 | +1.086 +6.029 | 45:32.949 | | 18 | 51.939 | +0.386 | 53:00.871 |
| 7 | 52.171 | +1.176 | 41:03.686 | 13 | 2:44.068 | +6.029 :52.937 | 46:30.109 49:14.177 | | 19 | 51.841 | +0.288 | 53:52.712 |
| 8 | 53.368 | +2.373 | 41:57.054 | 15 | 52.836 | +1.705 | 50:07.013 | | 20 21 | 52.372 51.645 | +0.819 +0.092 | 54:45.084 55:36.729 |
| 9 | 51.434 | +0.439 | 42:48.488 | 16 | 52.379 | +1.248 | 50:59.392 | | 22 | 51.962 | +0.409 | 56:28.691 |
| 10 | 51.706 | +0.711 +0.876 | 43:40.194 44:32.065 | 17 | 51.708 | +0.577 | 51:51.100 | | 23 | 51.858 | +0.409 | 57:20.549 |
| 11 12 | 51.871 54.097 | +3.102 | 45:26.162 | 18 | 51.907 | +0.776 | 52:43.007 | | 24 | 52.236 | +0.683 | 58:12.785 |
| 13 | 51.896 | +0.901 | 46:18.058 | 19 | 51.457 | +0.326 | 53:34.464 | | 25 | 52.282 | +0.729 | 59:05.067 |
| 14 | 51.241 | +0.246 | 47:09.299 | 20 | 51.935 | +0.804 | 54:26.399 | | 26 | 51.812 | +0.259 | 59:56.879 |
| 15 | 51.522 | +0.527 | 48:00.821 | 21 | 51.579 | +0.448 | 55:17.978 | | 27 | 51.653 | +0.100 | 00:48.532 |
| 16 | 1:00.623 | +9.628 | 49:01.444 | 22 | 51.957 | +0.826 | 56:09.935 | | | | | |
| 17 | 2:42.309 | :51.314 | 51:43.753 | 23 | 51.672 | +0.541 | 57:01.607 | | (2) Caju | Racing Team | | |
| 18 | 51.550 | +0.555 | 52:35.303 | 24 | 51.131 | | 57:52.738 | | 1 | 56.476 | +4.683 | 35:55.769 |
| 19 | 51.371 | +0.376 | 53:26.674 | 25 | 51.685 | +0.554 | 58:44.423 | | 2 | 53.969 | +2.176 | 36:49.738 |
| 20 | 50.995 | | 54:17.669 | 26 | 51.665 | +0.534 | 59:36.088 | | 3 | 54.410 | +2.617 | 37:44.148 |
| 21 | 51.254 | +0.259 | 55:08.923 | 27 | 51.522 | +0.391 | 00:27.610 | | 4 | 53.726 | +1.933 | 38:37.874 |
| 22 | 51.467 | +0.472 | 56:00.390 | 28 | 51.679 | +0.548 | 01:19.289 | 1 | 5 | 52.445 | +0.652 | 39:30.319 |
| | | | | I | | | | | | | | |

Chief of Timing & Scoring

Race Director

www.mylaps.com

Licensed to: EUROINDY - BATALHA

Orbits

25º Campeonato Nacional Kart


Grupo B

2ª Corrida

Race started at 12:34:58

Euroindy 0,800 km

06/11/2022 12:34



| Lap | Lap Tm | Diff | Γime of Day | Lap | Lap Tm | Diff | Time of Day |
|----------|------------------|------------------|------------------------|-----------|-------------------------|-------------------|------------------------|
| 6 | 52.326 | +0.533 | 40:22.645 | 14 | 1:02.661 | +10.285 | 47:38.598 |
| 7 | 52.067 | +0.274 | 41:14.712 | 15 | 2:58.390 | :06.014 | 50:36.988 |
| 8 | 52.434 | +0.641 | 42:07.146 | 16 | 52.801 | +0.425 | 51:29.789 |
| 9 | 51.884 | +0.091 | 42:59.030 | 17 | 53.824 | +1.448 | 52:23.613 |
| 10 | 52.570 | +0.777 | 43:51.600 | 18 19 | 52.939 53.336 | +0.563 | 53:16.552 54:08.928 |
| 11 | 52.530 | +0.737 | 44:44.130 | 20 | 52.376 53.776 | +1.400 | 55:02.704 |
| 12 | 51.793 | . 0 475 | 45:35.923 | 21 | 53.197 | +0.821 | 55:55.901 |
| 13 | 51.969 | +0.176 | 46:27.892 | 22 | 52.522 | +0.146 | 56:48.423 |
| 14 15 | 52.159 52.792 | +0.366 +0.999 | 47:20.051 48:12.843 | 23 | 53.095 | +0.719 | 57:41.518 |
| 16 | 1:00.177 | +8.384 | 49:13.020 | 24 | 52.786 | +0.410 | 58:34.304 |
| 17 | 2:44.007 | :52.214 | 51:57.027 | 25 | 53.655 | +1.279 | 59:27.959 |
| 18 | 54.748 | +2.955 | 52:51.775 | 26 | 52.409 | +0.033 | 00:20.368 |
| 19 | 54.023 | +2.230 | 53:45.798 | 27 | 52.883 | +0.507 | 01:13.251 |
| 20 | 53.574 | +1.781 | 54:39.372 | | | | |
| 21 | 53.657 | +1.864 | 55:33.029 | (19) Joyr | n Racing Team G | С | |
| 22 | 53.172 | +1.379 | 56:26.201 | 1 | 57.689 | +5.145 | 35:56.264 |
| 23 | 53.078 | +1.285 | 57:19.279 | 2 | 55.401 | +2.857 | 36:51.665 |
| 24 | 53.254 | +1.461 | 58:12.533 | 3 | 54.105 | +1.561 | 37:45.770 |
| 25 | 52.979 | +1.186 | 59:05.512 | 4 | 53.942 | +1.398 | 38:39.712 |
| 26 | 52.620 | +0.827 | 59:58.132 | 5 | 54.908 | +2.364 | 39:34.620 |
| 27 | 52.484 | +0.691 | 00:50.616 | 6 | 53.438 | +0.894 | 40:28.058 |
| | | | | 7 | 53.568 | +1.024 | 41:21.626 |
| (7) Edga | r Lopes | | | 8 | 53.970 | +1.426 | 42:15.596 |
| 1 | 56.264 | +5.646 | 35:56.509 | 9 | 53.174 | +0.630 | 43:08.770 |
| 2 | 53.318 | +2.700 | 36:49.827 | 10 | 53.962 | +1.418 | 44:02.732 |
| 3 | 52.150 | +1.532 | 37:41.977 | 11 | 54.293 | +1.749 | 44:57.025 |
| 4 | 51.480 | +0.862 | 38:33.457 | 12 | 53.598 | +1.054 | 45:50.623 46:56.943 |
| 5 | 51.486 | +0.868 | 39:24.943 | 13 14 | 1:06.320 | +13.776 | |
| 6 | 51.794 | +1.176 | 40:16.737 | 15 | 2:43.011 54.177 | :50.467 +1.633 | 49:39.954 50:34.131 |
| 7 | 51.646 | +1.028 | 41:08.383 | 16 | 53.582 | +1.033 | 51:27.713 |
| 8 | 51.245 | +0.627 | 41:59.628 | 17 | 53.414 | +0.870 | 52:21.127 |
| 9 | 50.865 | +0.247 | 42:50.493 | 18 | 53.901 | +1.357 | 53:15.028 |
| 10 11 | 51.192 50.985 | +0.574 +0.367 | 43:41.685 44:32.670 | 19 | 53.492 | +0.948 | 54:08.520 |
| 12 | 57.922 | +7.304 | 45:30.592 | 20 | 53.423 | +0.879 | 55:01.943 |
| 13 | 2:44.045 | :53.427 | 48:14.637 | 21 | 54.203 | +1.659 | 55:56.146 |
| 14 | 51.697 | +1.079 | 49:06.334 | 22 | 53.602 | +1.058 | 56:49.748 |
| 15 | 51.319 | +0.701 | 49:57.653 | 23 | 54.232 | +1.688 | 57:43.980 |
| 16 | 51.090 | +0.472 | 50:48.743 | 24 | 53.741 | +1.197 | 58:37.721 |
| 17 | 50.718 | +0.100 | 51:39.461 | 25 | 54.047 | +1.503 | 59:31.768 |
| 18 | 51.468 | +0.850 | 52:30.929 | 26 | 52.818 | +0.274 | 00:24.586 |
| 19 | 50.618 | | 53:21.547 | 27 | 52.544 | | 01:17.130 |
| 20 | 51.392 | +0.774 | 54:12.939 | | | | |
| 21 | 50.739 | +0.121 | 55:03.678 | | Afonso Kart | | |
| 22 | 1:31.296 | +40.678 | 56:34.974 | 1 | 57.953 | +5.299 | 35:57.163 |
| 23 | 50.961 | +0.343 | 57:25.935 | 2 | 54.046 | +1.392 | 36:51.209 |
| 24 | 51.563 | +0.945 | 58:17.498 | 3 | 53.583 | +0.929 | 37:44.792 |
| 25 | 51.395 | +0.777 | 59:08.893 | 4 | 53.849 | +1.195 | 38:38.641 |
| 26 | 51.159 | +0.541 | 00:00.052 | 5 | 55.634 53.156 | +2.980 | 39:34.275 |
| 27 | 50.894 | +0.276 | 00:50.946 | 6 | 53.156 | +0.502 | 40:27.431 |
| (1E) O: | D. Miss. | | | 8 | 52.793 54.082 | +0.139 +1.428 | 41:20.224 42:14.306 |
| | Do Mirante | 1 E 1 4 7 | 35,57,007 | 9 | 53.608 | +0.954 | 43:07.914 |
| 1 | 57.523 54.195 | +5.147 | 35:57.007 | 10 | 58.047 | +5.393 | 44:05.961 |
| 2 3 | 54.185 53.558 | +1.809 | 36:51.192 | 11 | 53.136 | +0.482 | 44:59.097 |
| 4 | 53.558 | +1.182 +1.942 | 37:44.750 38:39.068 | 12 | 53.886 | +1.232 | 45:52.983 |
| 5 | 52.760 | +0.384 | 39:31.828 | 13 | 52.989 | +0.335 | 46:45.972 |
| 6 | 52.712 | +0.336 | 40:24.540 | 14 | 1:00.979 | +8.325 | 47:46.951 |
| 7 | 52.712 | +0.334 | 41:17.250 | 15 | 2:50.790 | :58.136 | 50:37.741 |
| 8 | 52.963 | +0.587 | 42:10.213 | 16 | 54.605 | +1.951 | 51:32.346 |
| 9 | 52.745 | +0.369 | 43:02.958 | 17 | 53.110 | +0.456 | 52:25.456 |
| 10 | 52.721 | +0.345 | 43:55.679 | 18 | 53.246 | +0.592 | 53:18.702 |
| 11 | 53.458 | +1.082 | 44:49.137 | 19 | 54.617 | +1.963 | 54:13.319 |
| 12 | 53.434 | +1.058 | 45:42.571 | 20 | 53.820 | +1.166 | 55:07.139 |
| 13 | 53.366 | +0.990 | 46:35.937 | 21 | 54.025 | +1.371 | 56:01.164 |
| | | | | | | | |

| Lap | Lap Tm | Diff | Γime of Day |
|-----|--------|--------|-------------|
| 22 | 55.792 | +3.138 | 56:56.956 |
| 23 | 53.567 | +0.913 | 57:50.523 |
| 24 | 52.654 | | 58:43.177 |
| 25 | 53.658 | +1.004 | 59:36.835 |
| 26 | 54.043 | +1.389 | 00:30.878 |
| 27 | 55.219 | +2.565 | 01:26.097 |

Chief of Timing & Scoring

Race Director

www.mylaps.com

Licensed to: EUROINDY - BATALHA

Printed: 06/11/2022 13:09:17

Orbits